#### **BASIC COMMISSION & ADVANCE COMMISSION MODULE**

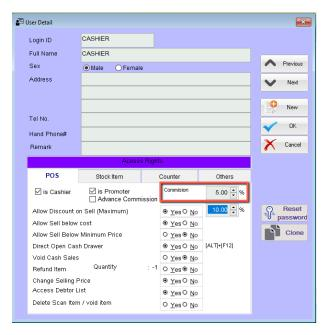
There are 2 types of commission in SQL Pos:

- I. Basic Commission
- II. Advanced Commission (Additional module)

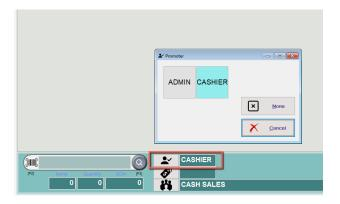
Commission is calculated by **Promoter** when billing

### **Basic Commission**

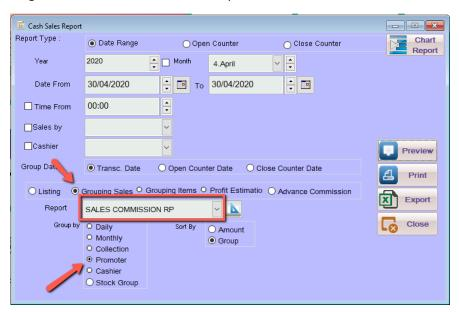
Setting of commission rate under User List



In POS Screen. click the button to choose Sales Person



## To generate the sales commission report:



## Testing Company SALES COMMISSION

From Date : 30/04/2020 ~ 30/04/2020 Counter: CT001 Printed On: 30/04/2020

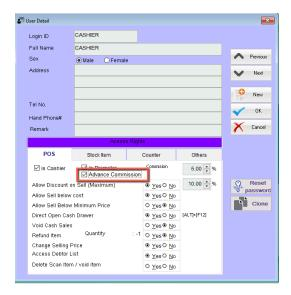
Time: 23:40:54

		Amount	Comm.
CASHIER	5%	10,000.00	500.00
TOTAL:		10,000.00	500.00

#### **Advanced Commission**

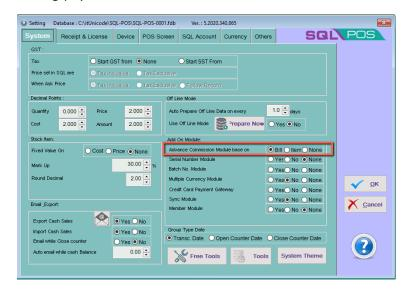
Advance commission allow count commission on each item basis,

Under User List | check Advance Commission



There are 2 types of advanced commission calculation:

#### Setting | System



I. by Bills

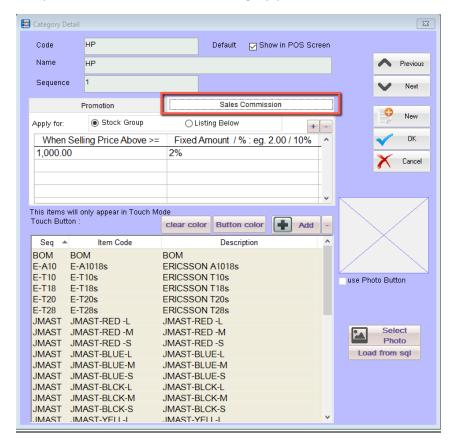
Whole bills is under ONE promoter

II. by Item

allow to change promoter by individual item

#### **Setting for Commission Rate**

Setup the commission rate under Category | Sales Commission

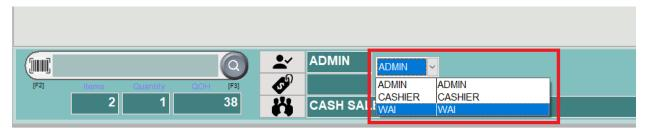


#### In POS Screen

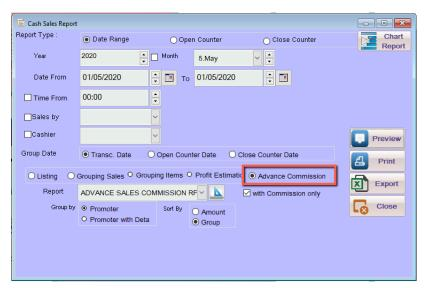
By Bills is only choose the promoter here



By Item able to select the sales person by different item



## To generate the sales commission report:



# Testing Company ADVANCE SALES COMMISSION

From Date: 01/05/2020 ~ 01/05/2020 Counter: CT001 Printed On: 01/05/2020 Time: 09:35:21

	Amount	Comm.
CASHIER	2,400.00	48.00
WAI	1,100.00	22.00
TOTAL:	3,500.00	70.00